VIMALA COLLEGE (AUTONOMOUS) THRISSUR

(Affiliated to University of Calicut)



M Sc DEGREE PROGRAMME IN HOME SCIENCETEXTILES AND COSTUME SCIENCE

CREDIT AND SEMESTER SYSTEM (CSS-PG)

SYLLABUS 2016 ADMISSION ONWARDS

M.Sc. HOME SCIENCE (TEXTILES AND COSTUME SCIENCE) COURSE STRUCTURE AND SCHEME OF EXAMINATION UNDER CSS

	CORE	INSTRUCTIO N HRS/ WK			EXA	SCHEME OF EVALUATIO N		
Sl. No.	COURSE	TITLE OF THE COURSE	Т	P	CREDI T	M HRS	EE WEI GHT (75%	IE WEIG HT (25%)
	VPTC1 B01	HISTORIC COSTUMES	5		4	3	3	1
I	VPTC1 B02	FASHION MARKETING	5		4	3	3	1
	VPTC1 B03	COSTUME DESIGN AND ILLUSTRATION	5		4	3	3	1
	VPTC1B0	INTRODUCTION TO FASHION DESIGN CONCEPT	4		4	3	3	1
	VPTC1 B05	RESEARCH METHODS AND STATISTICS	6		4	3	3	1
		TOTAL	25		20			
	VPTC2 B06	QUALITY ASSURANCE AND TEXTILE TESTING	6		4	3	3	1
	VPTC2 PL1	PRACTICAL - FASHION DRAPING		4	4	3	3	1
II	VPTC2 B07	VISUAL RETAILING AND	5		4	3	3	1

		ENTREPRENEURSHIP MANAGEMENT						
	VPTC2 PL2	PRACTICAL - ADVANCED PATTERN MAKING AND CONSTRUCTION TECHNIQUES		6	4	3	3	1
	VPTC2 I01	INTERNSHIP/JOB TRAINING		4	4	3	3	1
		TOTAL	25		20			
	VPTC3 B08	FABRIC CONSTRUCTION AND ANALYSIS	6		4	3	3	1
	VPTC3 B09	TECHNICAL TEXTILES	5		4	3	3	1
	VPTC3 B10	TEXTILE CHEMISTRY	6		4	3	3	1
	VPTC3 E11	ELECTIVE COURSES FASHION CHOREOGRAPHY						
III	VPTC3 E12 VPTC3 E13	FASHION COMMUNICATION SOCIOLOGY OF CLOTHING	3		4	3	3	1
	VPTC3 B11	TEXTILES AND ENVIRONMENT	5		4	3	3	1
		TOTAL	25		20			
	VPTC4 PL3	PRACTICAL- QUALITY ASSURANCE AND TEXTILE TESTING		5	4	3	3	1
	VPTC4 PL4	PRACTICAL - TEXTILE CHEMISTRY		5	4	3	3	1

		ELECTIVE COURSES						
IV	VPTC4 E21	HOME TEXTILES						
	VPTC4 E22	COMPUTER APPLICATION IN FASHION DESIGNING	5		4	3	3	1
	VPTC4 E23	KNITT WEAR TECHNOLOGY						
	VPTC4 PR	DISSERTATION		10	4		3	1
	VPTC4 V	VIVA VOCE			4		3	1
		TOTAL	25		20			
		AL CREDITS (CORE, E, PROJECT AND VIVA)			80			

GRADING AND EVALUATION

(1) Minimum Credits for pass

Accumulated minimum credit required for successful completion of the course shall be 80.

(2) A project work of 4 credits is compulsory and it should be done in III & IV semesters. Also a comprehensive Viva Voce may be conducted by external examiners at the end of IV Semester and carries 4 credits.

(3) Evaluation and Grading:

All grading starting from the evaluation of papers is done on 5 point scale (A, B, C, D, E) and SGPA and CGPA – between 0 to 4 and in two decimal points. An overall letter grade (Cumulative Grade) for the whole programme shall be awarded to the student based on the value of CGPA using a 7-point scale given below.

Overall Grade in a Programme

CGPA	Overall Letter Grade
3.80 to 4.00	A+
3.50 to 3.79	A
3.00 to 3.49	B+
2.50 to 2.99	В
2.00 to 2.49	C+
1.50 to 1.99	С
1.00 to 1.49	D

(4) Weightage of Internal and External valuation:

The evaluation scheme for each course shall contain two parts (1) internal evaluation (2) external evaluation. Its weightage are as follows:

Evaluation	Weightage
Internal	1 (or 25%)
External	3(or 75%)

Both internal and external evaluation will be carried out using Direct Grading System

A) Theory: Every Semester

Pattern of question Paper -External marks distribution

Division	Туре	No. of Questions	Weightage	Total Weightage
Part A	Short Answer	10 out of 12	1	10
Part B	Short Essay	6 out of 8	3	18
Part C	Essay	2 out of 4	4	8
	36			

Internal marks distribution

Sl.No	Criteria	Weightage
1	Attendance	1
2	Assignments	1
3	Seminar	1
4	Test papers-2-	2
Total		5

B) PRACTICAL Internal marks distribution

Sl.No	Criteria	Weightage	
1	Attendance	1	
2	Performance	1	
3	Record	1	
4	Class test (2)	2	
	Total	5	

VPTC2 PL1: PRACTICAL -FASHION DRAPING

Sl No	Criteria	Weightage
1	Grain	3
2	Neatness	3
3	Completion	6
4	Garment Construction	16
5	Initiative and Creativity	2
6	Record	6
Total		36

VPTC2 PL2: PRACTICAL- ADVANCED PATTERN ADAPATION AND CONSTRUCTIONNTECHNIQUES

Sl. No	Criteria	Weightage
	Drafting	5
	Construction	5
	Grain	5
	Neatness and Completion	5
	Garment	10
	Record	6
	Total	36

VPTC4 PL3: PRACTICAL- QUALITY ASSURANCE AND TEXTILE TESTING

Sl. No	Criteria	Weightage	
	Principle	5	
	Procedure	10	
	Result	10	
	Sample presentation	5	
	Record	6	
	Total	36	

VPTC4 PL4: TEXTILE CHEMISTRY

Sl. No	Criteria	Weightage
	Principle	5
	Procedure	10
	Result	10
	Sample presentation	5
	Record	6
	Total	36

VPND4 PR -PROJECT

Internal Marks distribution

Sl.No	Criteria	Weightage
1	Initiative	1
2	Interest in Research	1
3	Regularity	1
4	Efficiency	1
5	Writing Skills	1
Total		5

External marks distribution

Sl.No	Criteria	Weightage
		(Total 36)
1	Choice of the topic	1
2	Introduction and Objectives	2
3	Review of literature	5
4	Methodology	8
5	Results and Discussion	8
6	Summary and conclusion	4
7	Bibliography	4
8	Abstract	2
9	Over all	2


VPND4V- Viva Voce

Internal Marks distribution

Sl.No	Criteria	Weightage
1	Preparation	1
2	Presentation	2
3	Knowledge	2
4	Total	5

External marks distribution

Sl.No	Criteria	Weightage
1	Preparation	10
2	Presentation	10
3	Knowledge	16
4	Total	36



SEMESTER I

VPTC1 B01 HISTORIC COSTUMES

Hours per week: 5 Credit: 4

Objectives

- 1. To help students know the dress mode in all ages
- 2. To explain the different types of costume designs prevailing in different parts of the world.
- 3. To give information about their origin, fabrics, colours and accessories.

UNIT I THE BEGINNING OF DRESS

Evolution of costumes, need and importance of clothing

UNIT II COUTURE FROM ANCIENT PERIOD

Men and women- garment, colour, accessories including head & footwear- Egyptian, Greek, Roman and French

UNIT III COUTURE FROM MIDDLE AGE PERIOD

Men and women garment, colour, accessories including head & footwear- Italian, French, England & German

UNIT IV COUTURE FROM RENAISSANCE PERIOD

Men and women garment, colour, accessories including head & footwear- Italian, German, French and England

UNIT V COUTURE FROM 18TH CENTURY

France, Italy, England- men and women garment, colour, accessories including head & footwear.

UNIT V I COSTUMES OF INDIA

Men and women garment, colour, decoration & accessories including head & footwear.-Indus valley, Vedic, Mauryan, Sunga, Satavahana, Kushan, Gupta, Mughal.

REFERENCES:

- 1. Inside fashion design-Sharon Lee Tate, Harper and row, Publishers New York
- 2. Life Styles, Fashion Styles-Kathryn Samuel, Orbis, London
- 3. The Great Fashion Designers-Milbank, C.R. (1985) Couture, Thames and Hudson Publications
- 4. The Changing World of Fashion-Carter, E (1977), G.P. Putnam's Sons, New York
- 5. The World of Fashion-Rubin, L. G.(1976), Canfield Press, San Francisco
- 6. Fashion Kaleidoscope-Castelino, M. (1994), Rup & Co.
- 7. The Fashion Makers-Walz B. and Morris, B. (1978), Random House
- 8. Lifestyle Fashion styles-Samuel, K. (1986), Orbis Book Publishing Corporation Ltd, London
- 9. Fashion Design and Product Development-Carr, H. and Pomery, J. (1992), Blackwell Scientific Publications, London, Edinburgh, Boston, Abling Bina, Fashion Sketchbook, Fairchild Publishers, New York
- 10. The Concise History of Costume and Fashion-Laver. James , New York, Harry Abrahams, 1960
- 11. Costume through the ages-Laver. James, New York, Simon and Schuster, 1968
- 12. The Mode in Costume-Wilcox. Turner R, New York, Charles Scribner's Sons, 1958
- 13. Indian Costume Ghurey, G.S., Bombay, Popular Prakashan, 1951
- 14. Costume and Textiles of India-Bhushan Brij J., Bombay, D.B. Taraporwala & Co.
- 15. Historic Costumes-Lester R.N Illinois. Chas A. Benette and Co.
- 16. Costume Throughout the ages Ecan C.C, New York, J.B. Limancott
- 17. The History of Costume -Kemper Rachel H.

SEMESTER I

VPTC1 B02 FASHION MARKETING

Hours per week-5

Credit-4

Objectives:

- 1. To increase awareness of the students regarding marketing
- 2. To study and analyse the fashion market
- 3. To understand the marketing process

UNIT-I

Maketing mix- Definition, functions of market

UNIT-II

Introduction to Retailing – Definition – Functions performed by retailers. The Concept of Retailing - role of retailing in merchandising, The Retail Mix, Retail Environment,

Types of Retail stores.

Multi channel Retailing – Store channel – Catalog channel – Internet channel. Customer Buying Behavior – The buying process – Types of buying decisions

Social factors influencing the buying process –Family, Reference groups, Culture.

UNIT-III

Retail Pricing - Considerations in setting retail prices - Price adjustments -

Markdowns, Variable pricing and price discrimination - Pricing Strategies -

High / Low Pricing, Everyday low pricing – Pricing Techniques for increasing

Sales –Leader pricing, Price lining, Odd pricing

Advertising and Media Planning, Fashion shows and other events Sales promotion

UNIT-IV

Customer Relationship Management – Collecting customer data – Analyzing customer data and identifying target customers – converting good customers into best customers – dealing with unprofitable customers.

Marketing research and analysis – market surveys

UNIT-V

Knowledge of Fashion Trends, Brands and Designers, Introduction to International designers. Business opportunities and avenues.

REFERENCES:

- 1. Fashion Design and Product Development, Harold Carr and John Pomeroy, Black well Science Inc, Cambridge (1992)
- 2. Fashion Marketing, Mike Easey, Oxford University press, Wynford Drve, Don Mills, Ontario (1995)
- 3. Introduction to Fashion, Patrick John, B T Batsford Ltd, Ireland, Fullham road, London (1992).
- 4. Fashion From Concepts to Consumer, Stephens Frings, PrenticeHall,7th Edition 2002.
- 5. Marketing Management, Philip Kotler, Prentice Hall, 7th Edition 1996.
- 6. Retailing Management by Michael Levy, Barton A Weitz, Ajay Pandit
- 7. The Business of Fashion designing, Manufacturing and Marketing by Leslie Davis Burns, Nancy O Bryant
- 8. Inside fashion Business by Dickerson Kitty G

SEMESTER I

VPTC1 B03 COSTUME DESIGN AND ILLUSTRATION

Hours per week-5 Credit-4

Objectives:

- 1. To introduce students to fashion illustration, sketching and rendering techniques.
- 2. To enable the students to work outward from a point of focus or inspiration to develop a complete collection.

UNIT I

Features of fashion – style, acceptance, change.

Factors affecting fashion – economic factors, sociological factors, psychological factors.

Stages of the fashion, Adoption theories of fashion

UNIT II

Human proportion and figure construction.

Methods of determining individual proportions

Heads theory- 8 head, 10 head, 12 head and 5 head for kids

Women's ensembles for pear, diamond, round, hourglass, inverted triangle,

straight body types.

Ensembles for children – infants, toddlers, Pre School, teenager, college going.

UNIT III

Sketching- principles of Sketching, basic figure drawing- gesture and stance, anatomy of human figures.

UNIT IV

Fashion shows-history and models-classification

UNIT V

Designing and recording a fashion collection – selecting a theme, carrying out

research and designing process, making samples of ensembles.

RELATED EXPERIENCE:

- 1. Different Lines Vertical, Horizontal, Diagonal, Wavy, zigzag, Dotted, Dashed, Spiral etc.
- 2. Free hand drawing techniques of brush and pencil and related exercises.
- 3. Introduction to different mediums- Poster Color, Water Color, Drawing Ink, Steadlers, Crayons, Charcoal Pencil, Charcoal Stick, Pencil.
- 4. Basic 8 Head Croqui., Basic 10 and 12 Head Croqui, Fashion Poses, Facial features and Hair style.
- 5. Introduction to Fashion Details Various Silhouettes & Construction Details Necklines, collars, Blouses, coats and jackets, Sleeves, Pleats, cowls and cascades, Skirts and pants and yokes.
- 6. Jewellery and footwear
- 7. Photoanalysis
- 8. Creating various textures using different techniques and mediums Net, Knit, Denim, Velvet, Lace, Fur, Brocade, Tweed, Leather, Silk and Corduroy.

REFERENCES

- 1. Seaman, Fashion Drawing The Basic Principles", 1994, B.T.Batsford, London,. Seaman Julian, Professional Fashion Illustration", 1995, Batsford, London,.
- 2. Drake And Nicholas, "Fashion Illustrations", 1994, Thames and Hudson, London,
- 3. Abling Bina, Fashion Sketch Book", 2006, Fairchild publication.
- 4. Fashion from Concept to Consumer by Gini Stephens Frings, Prentice Hall, 2002.
- 5. Individuality, Suzanne Greene Marshall, Mary Kefgen, Prentice Hall, 2000.
- 6. Comdex fashion design, Vol I, Fashion Concepts, Dr. Navneet Kaur, Dream Tech Press, 2010.
- 7. Comdex fashion design, Vol II, Ensembles for your body type, Dr. Navneet Kaur, Dream Tech Press, 2010.
- 8. Comdex fashion design, Vol III, Designing and showcasing a fashion collection, Dr. Navneet Kaur, Dream Tech Press,2010.

VPTC1 B04 INTRODUCTION TO FASHION DESIGN CONCEPT

Hours per week-4

Credit-4

UNIT - I INTRODUCTION

Fashion terminologies- apparel, batik, boutique, calico, blended yarn, classic, cording, display, fad, fashion, high fashion, hippie style, ikat, mass fashion, mass production, natural fibers, ready- wear, prêt- a – porter, silhouette, textiles, concepts, its creation and analysis

Elements used in creating a design.

Principles of design

Color theory- Dimensions, psychological impacts, color scheme, color systems

UNIT - II FUNCTIONS OF VARIOUS DEPARTMENT IN GARMENT INDUSTRY

Design department, marketing, finance, purchasing, product and operation

UNIT III FASHION BUSINESS

Fashion cycle, Fashion designer- role in the industry

Fashion forecasting, seasons of fashion

Understanding and sketching of theme based on fashion forecast

Sourcing of raw materials.

Developing line

Spec sheet study

Sampling

Garment analyses

Costing – construction of garments

Line presentation

UNIT IV FASHION MARKETS

Fashion centers, fashion markets of the world

Designers- Indian and International- Rohit Bal, Ritu Beri, Manish Malhotra, Coco Chanel, Christian Dior, Gianni Versace.

REFERENCES

- 1. Inside fashion design-Sharon Lee Tate, Harper and row, Publishers New York
- 2. Life Styles, Fashion Styles-Kathryn Samuel, Orbis, London
- 3. The Great Fashion Designers-Milbank, C.R. (1985) Couture, Thames and Hudson Publications
- 4. The Changing World of Fashion-Carter, E (1977), G.P. Putnam's Sons, New York
- 5. The World of Fashion-Rubin, L. G.(1976), Canfield Press, San Francisco
- 6. Fashion Kaleidoscope-Castelino, M. (1994), Rup & Co.
- 7. The Fashion Makers-Walz B. and Morris, B. (1978), Random House
- 8. Lifestyle Fashion styles-Samuel, K. (1986),Orbis Book Publishing Corporation Ltd, London
- 9. Fashion Design and Product Development-Carr, H. and Pomery, J. (1992), Blackwell Scientific Publications, London, Edinburgh, Boston, Abling Bina, Fashion Sketchbook, Fairchild Publishers, New York

SEMESTER I

VPTC1 B05 RESEARCH METHODS AND STATISITICS

Hours per week: 6 Credit: 4

Objectives

- 1. Understand the methodology of research and techniques
- 2. Develop skills in conducting research from planning a study to report writing
- 3. Apply statistical procedure to analyse numerical data draw inferences

PART A: RESEARCH METHODS

UNIT I FUNDAMENTAL CONCEPT OF RESEARCH

Meaning definition, objectives and characteristics of Research –basic research (fundamental research): applied research, action research, expostfacto research, evaluation research, historical research, exploratory research, industrial research, developmental research.

UNIT II RESEARCH DESIGN / PROPOSAL

Meaning and purpose of a research design or proposal, research problem definition, identification, statement of research problem, criteria for selection, definition of concepts (operational definition). Variables - types of variables, independent and dependent variables, control and intervening variables.

Hypothesis - Meaning and importance, types. Finding related literature: Significance, source, role taking.

UNIT III RESEARCH METHODS AND TOOLS

Methods-surveys, observation, interview, experimentation, case study (clinical method), Tools —questionnaire, schedule (for interview and observation), rating scales, attitude scales. Development of tools — reliability, validity and item analysis. Other methods and tools of research in specialized areas.

UNIT IV SAMPLING

Census and sample method ,theoretical basis for sampling, methods of sampling ,size of sample ,merits and limitations of sampling ,sampling and non sampling errors ,reliability of sampling.

UNIT V REPRESENTATION OF DATA

Significance of diagrams, graphs, types of diagrams and graphs, limitation of diagrams and graphs.

UNIT VI RESEARCH REPORT WRITING

Principles of report writing ,basic components, preliminaries, text of reports, bibliography, foot notes, spacing ,margins, indentations , quotations , writing a scientific paper.

PART B: STATISTICS

UNIT I MEANING AND ADVANTAGE OF STATISTICAL PRESENTATION OF DATA

UNIT II CLASSIFICATION AND ORGANISATION OF DATA

Classification, types, discrete and continuous variables, tabulation of data, parts of a table, types of table and general rules of tabulation.

UNIT III DESCRIPTIVE STATISTICS

- 1. Measures of central tendency-mean ,median, mode
- 2. Measures of variability –range, quartile deviation, mean deviation Standard deviation
- 3. Correlation coefficients, rank order correlation, product moment correlation regression and prediction
- 4. Normal probability curve –properties, practical applications

UNIT IV SAMPLING STATISTICS

- 1. Statistical inference and central limit theorem
- 2. Null hypothesis and tests of significance
- 3. The chi-square
- 4. Testing difference between mean, proportions, standard deviations and correlations.

RELATED EXPERIENCE

- 1. Construct a research tool.
- 2. Prepare a research tool.
- 3. Present abstract of a research report.

REFERENCES

- 1. Kothari.C.R, Research Methodology, Wiley Eastern Ltd, New Delhi, 2000.
- 2. Best W L & Khan V, Research in Education, 7th edition, Prentice hall Private, New Delhi.
- 3. Roul L, Methodology of Educational Research, 2nd edition, Vikas Publishing House Ltd, New Delhi.
- 4. Gupta.SC & Kapur VK, Fundamentals of mathematical statistics, Sulthan Chand & Sons, New Delhi, 2001.

SEMESTER - II

SEMESTER II VPTC2 B06 QUALITY ASSURANCE AND TEXTILE TESTING

Hours per week: 6 Credit: 4

Objectives:

1. To develop an understanding of methods and techniques used to analyse textile fibers, yarns and fabrics for end use performance

- 2. To acquire knowledge and understanding of various structural properties of textiles and relate them to end use fabric performance and product
- 3. To familiarize students with the different testing equipments, their underlying principles and the international accepted standards, test methods and the language of measurement
- 4. To be able to analyse and interpret the results and predict the general textile behavior Performance
- 5. To develop understanding of the importance of quality control in textile testing

UNIT I IMPORTANCE OF TEXTILE TESTING AND ANALYSIS

Objectives & importance of textile testing. Importance of standards, different types of standards, Introduction to internal bodies such as ISI, ASTM, BS and AWTA Development of standard test methods, national and international organizations involved in textile testing,

Quality control of textile products.

Quality standards as applicable to various types of textiles (Garments yardage, knits, woven, carpets, processing, dyeing), ecolabels- woolmark, silkmark

UNIT II FIBER DIMENSIONS

Fiber Fineness, Methods of measuring fiber fineness

Fiber length, methods of measuring fiber length Fiber strength – Single fiber method, Bundle strength method

UNIT III YARN TEST

Linear Density – Direct & Indirect system, folded yarns, methods of measuring linear density of yarns from packages and skeins and from a fabric sample

Yarn Crimp

Yarn Twist – Level of twist and twist factor methods of measuring twist, yarn evenness and methods of assessing evenness

Yarn strength – Single strand method skein method, count strength product (CSP)

UNIT IV TESTING AND EVALUATION OF FABRIC AND GARMENT

Strength properties of Textile & Apparel –Terminologies and definitions like force units, Breaking strength and Tensile strength, Stress, specific stress, Tenacity, Elongation, Strain, Extension, Extension percentage, Gauge length, Elastic recovery, Force and elongation curve

Factors affecting tensile testing, fabric characteristics affecting tensile properties, tensile testing machines and their working principles

UNIT V FABRIC TEST METHODS

Breaking strength – Ravelled strip method, Cut strip method and Grab method

Tearing Strength – Tongue tear test, Trapezoid method, Elmendorf tear test

Bursting strength – Hydraulic / Diaphragm bursting test

Fabric Stiffness and Handle – definitions, methods of measuring fabric stiffness - Shirley stiffness test, Hanging loop method

Drape – definitions, methods of measuring fabric drape – drape meter

Crease Resistance and Crease Recovery – definitions of terms, advantages of giving resin treatment to fabrics, fabric characteristics affecting wrinkle resistance, Methods of measuring crease recovery – Tootal test, Shirley crease recovery test,

visual comparison method

- i) Kawabata Evaluation system (KES) for fabrics.
- ii) Fabric Assurance by Simple Testing (FAST) system.

UNIT VI FABRIC / GARMENT SERVICEABILITY -

Definitions of terms – serviceability, wear durability Snagging – definition, methods for testing snag resistance of fabric

Pilling – definition, causes of pilling, stages in formation of pilling, remedies for reducing pilling, methods for testing pilling resistance of fabrics – brush and sponge pilling test, random tumble pilling test

Abrasion – definition, types of abrasion, properties affecting abrasion resistance, Common abrasion instruments and methods used for evaluating abrasion method, flexing and abrasion method, rotary platform method, Accelerator method, edge and fold abrasion method (all in brief), assessment of abraded sample

UNIT VII WEAR COMFORT OF CLOTHING -

Air Permeability – definitions, air resistance, air porosity, fabric properties and air permeability, methods for measuring air permeability of fabrics – Shirley air permeability tester

Fabric wicking- longitudinal wicking, wicking test methods – Vertical wicking and Transverse wicking

Water Absorption of Fabrics – Water absorption, methods of measuring amount of water absorbed – static Immersion test

Wettability of fabrics – definition, methods used or testing wettability of fabrics

Sinking time test of fabrics

Water Repellency of Fabrics – Definitions of waterproof shower proof, water repellent fabrics. Methods for measuring the water repellency of fabrics – Spray test, Bundesmann test, Drop penetration test, WIRA shower test

Colour Fastness – Introduction, colour fastness test methods to washing, drycleaning, light, crocking, perspiration, heat (hot pressing)

REFERENCES:

- 1. Principles of Textile Testing J.E.Booth, Newness Butterworth, London
- 2. Textile Testing and Analysis Billie J. Collier and Helen E. Epps, Prentice Hall, New Jersey
- 3. Textile Testing John H. Skinkle, Brooklyn, New York

- 4. Handbook of Textile Testing and Quality Control Groover and Hamby
- 5. An Introduction to Quality Control for Apparel Industry Pradip V. Mehta, Marcel Dekker, New York
- 6. Textile Objective measurement Automation in Garment Manufacture GeorgeStylios Ellis Horwood Ltd, England
- 7. Knitted Clothing Technology Brackenbury Terry, Blackwell Science Ltd
- 8. Textile Testing & Quality Control Standards like BIS, BS, ASTM, ISO, AATCC,

SEMESTER II VPTC2 PL1 FASHION DRAPING (P)

Hours per week: 4 Credit: 4

Objectives:

1. To teach the students the basics principles, and interpret and analyze complex drapes.

2. To enable students to create their original designs on a three dimensional form using draping method.

UNIT I

Fabric characteristics and terms.

Dress form: Preparation, Measurement and Tools.

Draping principles and techniques.

UNIT II

Basic dress foundation: Front and Back bodice, Front and Back straight skirt

Dart manipulations

Dart equivalents: Gathers, Pleats, Tucks

Yokes

Neckline variations- raised, cowl, collars – shawl, Chinese,

Sleeves- puff, full, tulip, plain, kimono

UNIT III

Bodice styles: Classic princess drape, Surplice, Off –Shoulder, will power.

Skirts: A-line, flare, Stylized yoke with pleat / flare skirt, Skirt with gathered waist line.

REFERENCES

1. Draping for apparel design –Helen Joseph-Armstrong

- 2. The art of fashion draping –Connie Amaden-Crawford
- 3. Draping for fashion design-Hilde Jaffe, Nurie Relis
- 4. Designs cutting and draping for special occasion clothes, for evening wear and party Wear, Drawncloak, Chryssalis
- 5. Dress design-draping and flat pattern, hill house MS,HoughtonMiffin co London USA.
- 6. The theory of fashion design, Brockman, Magritha, John Wiley sons, New York
- 7. Design through draping, Sheldom, Marhta Burgers Publishing company, Minneapolis, USA.
- 8. Modern pattern design ,Popin, Harut,Funk and Wagnalls, New York and London

VPTC2 B07 VISUAL RETAILING AND ENTREPRENEURSHIP MANAGEMENT

Hours per week: 5 Credit: 4

Objectives:

- 1. To sensitize /orient to the concept of visual merchandising
- 2. To provide the basic working tools and skills related to visual merchandising
- 3. To acquire the advanced knowledge of Boutique

UNIT I

Objectives of Display, use of colour and texture, line and composition, use of light and effect of Lightings, kinds of display and settings

UNIT II

Location management- Store Exterior, Window Display, Store Interior

UNIT III

Equipments used- Mannequins, Fixtures, Visual Merchandising and Dressing Fixtures, Furniture as props

Attention getting devices, Familiar symbols, Masking and proscenia, Sale ideas, Fashion Accessories, Graphics and Signage

Store Planning and Design, Career opportunities in Visual Merchandising

UNIT IV

Entrepreneurship – Definition, characteristics, employment promotion

- II. Business environment for the entrepreneur Government of India's policy towards promotion of entrepreneurship, reservations and sanctions for small scale sector.
- III. Agencies for development of entrepreneurship

UNIT V

Technical communication – Importance of Business communication, Principles, Procedures, Formulation of project proposal, budget estimate and Feasibility of report.

Establishing an enterprise – problems, information, source / schemes of assistance etc.

Managing the Boutique–Store management responsibilities – Controlling costs.

Labour scheduling, store maintenance – Reducing inventory shrinkage.

Boutique Design – Layouts – signage and Graphics – Feature Areas – Space management – Visual Merchandising –Fixtures, Presentation techniques.

Customer Service strategies

REFERENCES:

- 1. Visual Merchandising and Display / Edition 5by Martin M. Pegler, Fairchild
- 2. Publication.
- 3. Contemporary Visual Merchandising and Environmental Design by Jay
- 4. Diamond, Ellen Diamond in Books
- 5. Visual Merchandising and Store Design Workbook by Greg M. Gorman ST
- 6. Publications (1996)
- 7. Visual Merchandising by ST Media Group International, Incorporated

VPTC2 PL2 ADVANCED PATTERN ADAPTATION AND CONSTRUCTION TECHNIQUES (PRACTICAL)

Hours per week-6 Credit 4

Objectives:

- 1. To understand the different methods of pattern making- viz. Drafting, Flat pattern, Draping.
- 2. To develop the skill and ability to design and develop draft patterns for different garments based on body measurements and adaptations.
- 3. To develop skills in handling different fabrics, embellishments and quality of finishing of garments

UNIT I

PATTERN ADAPTATION

Bodice- dart transfer- one dart to two dart, princess seams, one dart to three dart

Yokes

Sleeves- puff, flutter, tubular, tulip, kimono, raglan

Skirts- gathered, A-line, flare, circular, cowl/ pegtop

Neckline- raised and cowl

Pants-capri

UNIT II

GARMENT CONSTRUCTION

Drafting of adult basic block-bodice, skirt, sleeve

Construct garments using following theme - Ethnic wear or Party wear

- Salwar / Chudidar and Kameez / Kurta or
- Chaniya Choli

Western or Indo-Western outfit

- Trousers and Top or
- Skirt and Top or
- Dress/ gown

REFERENCES:

- 1. Practical Dress Design-Erwin, Mable, New York, Macmillan Co., 1964.
- 2. A Tailoring Manual-Strickland Gertue, New York, Macmillan, 1976.
- 3. Easy Cutting-Juvekar, W.B.
- 4. System of cutting-Zarapkar, K.R., Bombay, Zarapkar Tailoring College.
- 5. Basic Fashion Design-Ireland, Patrick, London, B.T. Batsford Ltd., 1972.
- 6. Reader's Digest Complete Guide to Sewing, Reader's Digest Association, 1982.
- 7. Pattern Making for Fashion Designing-Armstrong, H. (1987), New York Harpes

VPTC2 I01 INTERNSHIP/ JOB TRAINING

Hours per week: 4 Credit: 4

Objectives:

- 1. To get an exposure to the working situation in the industry.
- 2. To develop skills of entrepreneurship management.
- 3. To develop aptitude through experiential learning:
 - a) One month internship in a reputed export house/boutique/a firm of student's choice.
 - b) Report to be produced.

SEMESTER - III

VPTC3 B08 FABRIC CONSRUCTION AND ANALYSIS

Hours per week-6 Credit 4

Objectives:

1. To help students to understand the different yarn numbering systems and weaving calculations.

- 2. To enable the students to gain knowledge of different weaving machines and weaving mechanism.
- 3. To acquire knowledge of the different types of fabric structures and design and be able to prepare woven designs with suitable draft and peg plan.
- 4. To enable the students to analyze different types of weave patterns
- 5. To learn the principles of creating different colour and weave effects in weaving.
- 6. To learn to set the sample looms and weave different designs

UNIT I

Weaving-Looms – Brief introduction to working of the following looms – Tappet, Dobby, Jacquard, Shuttle less looms (projectile, rapier, water jet, air jet and circular loom). Basic operations in weaving (Shedding, picking, beating, take up, let off), Drawing in knotting and denting plans.

Elements of Woven Design – Weave repeat unit, Construction of drafts and lifting plans, Relation between design, Draft and lifting plan, Construction of drafts and lifting plans from the design, Systems of drafting, Heald calculation.

UNIT II

Elementary Weaves

Plain Weave – Introduction, Classification of plain cloth,

Derivatives - Warp rib weave, weft rib weave, matt, Ornamentation of plain weave

Twill weave – Introduction, Balance and unbalance twill, angle of twill, Weaves constructed on twill bases- Herringbone twill, broken twill, transposed twill, elongated twill, diamond twill and pointed twill

Sateen and satin weaves – General characteristics, regular and irregular sateens and satin

UNIT III

Other weaves – Diamonds and Diapers, Crepe, Honeycomb, Huckaback, Mockleno, Brightons Honeycomb, Bedford cord, Welts and Pique

Extra weft and extra warp figuring effects

Lappet and swivel figured fabrics

Pile weaves

Gauze, Damask, Double cloth

Related experience

Analysis of different woven samples studied in theory for design, repeat, draft, peg plan and other details on inch graph paper

REFERENCES:

- 1. Watson Textile Design and Colour–Grosicki, Z.J, Newness Butter Worths.
- 2. Advance Textile Design –William Watson, Longmans Green and Co. Ltd.
- 3. Grammar of Textile Design- Nisbet H., Taraporewale Sons and Co., Bombay.
- 4. Weaving Mechanisms K.T. Aswani Mahajan Book Distributors, Ahmedabad.
- 5. Weaving Calculations R. Sengupta, Taraporewale Sons and Co., Bombay
- 6. Woven Cloth Construction Robinson and Mark, Butter Worth and Co.Ltd, London.
- 7. Elements of Weaving Thorpe, Azaba, Doubleday and Co. New York
- 8. Modern Weaving Singh R. H., Mahanjan Book Distributors, Ahmedabad.
- 9. Weaving Technology Kulkarni M.M., Virinda, Publication, Jalgaon.
- 10. Yarn and Cloth Calculation. Amalsar D.M
- 11. Handloom Weaving –Amalsar D.M.
- 12. Fabric Structure and Cloth Analysis -Amalsar D.M.

- $13.\ Geotextiles\ Handbook-T.S.\ In gold\ and\ K.\ S.\ Miller,\ Thomas\ Telford$
- 14. Textiles Fibre to Fabric B. P. Corbman
- 15. Textiles 3rd edition N. Hollen and J.Saddler

SEMESTER III VPTC3 B09 TECHNICAL TEXTILES

Hours per week-5 Credit 4

Objectives:

- 1. To familiarize the students with technical textiles and its future prospects.
- 2. To acquaint the students with technical fibers, yarns and fabric structure.
- 3. To familiarize student with various application of technical textiles.

UNIT I

Introduction, Definition, Scope & Development. Processes, Applications, Globalizations, Future prospects of technical textile industry

UNIT II

Brief introduction to Technical fibers and yarns- Conventional and New developed fibers and yarns and their applications

UNIT III

Technical Fabric Structures a) Brief study of woven and knitted fabrics b) Detailed study of Non woven structure —Introduction, methods of batt production, different methods of web laying, flash spinning, melt blown, different methods of bonding, Hydro entanglement process. Finishing of Technical Textiles- Introduction, Processes, Mechanical, Heat setting and Chemical process

UNIT IV

Brief introduction to Textile Reinforced – Composite material

UNIT V

Application of Technical Textiles – Meditech, Agrotech, Mobiltech, Buildtech, Clothtech, Geotech, Homtech, Indutech, Oekotech, Packtech, Protech, Sporttech.

- 1. Handbook of Technical Textiles Edited by A R Horlocks and S C Anand.
- 2. Technical Textiles C Byrne, Textiles Marg issue 2.95, 1995.
- 3. Specialty Fibers for Technical Textiles J E Mcintyre, Dept. of Textile Industry University of Leeds.
- 4. Handbook of Textile Fibers, Manmade Fibers JG Cook, 5th edition, Merrow 1984.
- 5. Woven Cloth Construction AT Robinson and R Marsh, The Textile Institute Manchester, 1973

- 6. Contribution of Knitting to Current & Future Developments in Technical Textiles-S C Anand, Conference of Technical Textiles Group, The Textile Institute Manchester, 1988
- 7. Production & Properties of Non Woven A Newton & J E Ford, Textile progression,1973.
- 8. Developments in Non woven fabrics A T Purdy, Textile Progression, 1980.
- 9. Coated Fabrics K Krishna J 1995.
- 10. Coated Fabrics F Bohin et al., 1998.
- 11. An Introduction to Composite Materials M G Bader, University of Surrey 1997
- 12. Composite Materials: Engineering and Science F L Mathews & R Rawlings, Chapman and Hall, London 1994
- 13. Coated Fabrics S J Krishnan, 1991
- 14. Related Published bound book of papers from SASMIRA & BTRA

SEMESTER III

VPTC3 B10 TEXTILE CHEMISTRY

Objectives:

- 1. To be acquainted with the polymers of which the textile fibers are made.
- 2. To familiarize with the principles of chemical processing i.e. from preparatory process to finishing of textiles
- 3. To understand the chemistry, production and fundamental properties of natural and synthetic dyes

UNIT I POLYMER CHEMISTRY

Definition of Polymers, its types, degree and methods of polymerisation, polymerisation process, molecular weights of polymers and its determination. Orientation and crystallinity of fiber molecules; their influence on the fibre properties

UNIT II DYES

History of dyestuffs, light, color, dyestuffs, Structure & Use wise classification of dyes

Color – Beer's law and lambert's law, colour mixing system, colour order system, CIE color specification, Instruments for the measurement of color, Kubelka-Munk Theory, Relation between K-S & concentration of colourant, understanding Color difference, Hue, Chroma, etc. Understanding the use of Color Index Standards, dye shade cards and pantone colour coding. Commercial dyes. Introduction on Banned dyes

UNIT III AUXILIARIES: (DYEING & PRINTING)

Chemical composition and properties of wetting agent, softeners (anionic, cationic and non-ionic), detergents, leveling agents, carriers, bleaching agents, thickeners, binders, eco-friendly chemicals.

UNIT IV PROCESSING

Brief introduction to Preparatory Processes - Singeing, Desizing, Scouring, Bleaching and Mercerization.

Dyeing – Principles of Dyeing and Mechanism of dyes like – like direct, reactive, vat, azoic, sulphur, basic, acid, disperse and natural dyes.

Printing – Principles of printing, printing using dyes and pigments on - (silk, cotton, Polyester, & blends); fixation of prints using various methods, Innovative Printing

methods.Introduction to Post Treatment of dyed, printed and finished fabrics. (Soaping, rinsing, washing and fixation).

UNIT V TEXTILES AND ENVIRONMENT

Impacts due to processing, alternatives used in processing, ecolabels and Ecofriendly practices, smart textiles. Sanitizing dye stuff, German Ban

REFERENCES:

- 1. Technology of Textile Processing Shenai, V.A. (1984), Vol.- IX, Sevak Publication
- 2. Hand Book of Textile Fibers Cook, J. Gordon, Merrow Publishing Co. Ltd, England
- 3. Manmade Fibers Moncrief: R.W, John Wiley & Sons New York.
- 4. Dyeing and Chemical technology of Textile Fibers Trotman, E.R. (1975), Charles Griffino Company Ltd, London.
- 5. An Introduction to Textile Finishing Marsh, J.T. (1979), B. I. Publications.
- 6. Chemicals after Treatment of Textiles Mark H., Wooding N.S. & Atlas Smeeds, (1970), John Wiley & Sons Inc., NY.
- 7. Handbook of fiber Science and Technology, Vol. II, Chemical Process of Fibres and Fabrics, Functional Finishes Part A Lewin, M. and Selio, Stephen B. (1983) Marcel Deker, Inc, NY and Basel.
- 8. Introduction to the Chemistry of Dyestuffs-Shenai, V. A (1991):, Sevak Prakashan
- 9. Natural Dyes and their Application to Textiles, Gulrajani M.L. and Gupta, D. (1982), IIT Delhi.
- 10.Natural dyeing process of India-Mohanty, Chandramouli, Naik, (1987), Ahmedabad, Calico Museum of Textiles.
- 11. India Horti business on line. http://www.agroindia.org/1HOL
- 12. Technology of Finishing-Shenai, V.A. and Saraf, N.M. (1990), Vol. X.II Edition
- 13. Fundamental Principles of Textile Processing-Shenai.V.A (1984); Vol. IX, I Edition,

Sevak Pub

- 14. Evaluation of Textile Chemicals-Shenai, V.A and Mehra, R.H. (1984); Vol.VIII, Sevak Pub
- 15. Technology of Dyeing-Shenai, V.A. (1988); Vol. VI, Sevak Pub
- 16. Technology of Dyeing-Shenai, V.A. (1984) Vol.I, Edition III, Sevak Pub.
- 17. Chemistry of Dyes & Principles of Dyes-Shenai, V.A (1987); Vol.III, Edition III, Sevak Pub
- 18. Textile Fibers-Shenai, V.A (1990); Vol. I, Edition III, Sevak Pub
- 19. Chemistry of Organic Textile Chemicals-Shenai, V.A and Saraf, N.M., Sevak Pub
- 20. History of Textile Design-Shenai, V.A. (1988), Sevak Pub

ELECTIVE COURSES

SEMESTER III

VPTC3 EI1 FASHION CHOREOGRAPHY

Hours per week: 3 Credit: 4

Objectives:

- 1. To develop managerial and the Fashion presentation skills of the students
- 2. To enable students organize fashion shows

UNIT I

Fashion shows- history and origin, importance, types

UNIT II

Steps in planning a show, technical framework

UNIT III

Advertising and promotional activities

UNIT IV

Choreography, Opening the show, Pace, Pivots and Pauses, Mapping, Dancing,

Model groups, Finale, Importance of choreography

Related experience:

Organize a fashion show

REFERENCES

- 1. Guide To Producing A Fashion Show, second edition, Judith C Everett, Kristen K Swanson, Fairchild Publications, Inc, New York
- 2. Silent Selling: Best Practices and Effective Strategies in Visual Merchandising 4th Edition Judith Bell, Kate Ternus

SEMESTER III

VPTC3 E12 FASHION COMMUNICATION

Hours per week: 3 Credit: 4

Objectives:

- 1. To develop communication skills in fashion promotion
- 2. To enable students understand the importance of fashion journalism **UNIT I**

I. Fashion and the communication process: What is Fashion?

The Theories of fashion adoption need for promotion of fashion, need for the communication process, communication through different media.

II. Written Communication:

Fashion writing, creative writing reporting features, editing and printing techniques, image management and advertising, public relations, press laws and media ethics.

UNIT – II

III. Visual Communication:

Visual merchandising and display, fashion photographs, fashion shows and multimedia.

IV. Communication in practice

Scripting shows, conducting interviews, reporting events, fashion critics, planning PR campaigns, formulating case studies, designing catalogues and brochures, layouts for stands in exhibition. Visualisation of décor and ambience, preparing short films and audiovisuals, choreography of fashion event.

References:

- 1. Farbey, A.D.: How to Produce Successful Advertising, Kogan Page India Pvt. Ltd.
- 2. Jethwaney, J.N. (1999): Advertising, Phoenix Publishing House Pvt. Ltd.
- 3. Roundy, N. and Mair, D. (1985): Strategies for Technical Communication, Little Brown and Company, Boston, Toranto.
- 4. Verne E. Edwards, WMC Brown Journalism: in a free society
- 5. Charles S Steinberg, Mass Media and Communication Hastings House, New York

SEMESTER III

VPTC3 E13 SOCIOLOGY OF CLOTHING

Hours per week: 3 Credit: 4

Objectives:

1. To understand the relationship of clothing and the society

2. To know the importance of clothing in social life

<mark>UNIT I</mark>

Origin of Clothing

Theories of clothing – theory of modesty, immodesty, protections,

adornment, combined need theory, other theories in fashion.

Relation between clothing and other disciplines.

(a) Physical Health (b) Mental Health

Clothing and first impressions.

UNIT II

Relation between clothing and the wearer

- (i) Personality and self concept.
- (ii) Motivation in clothing choices.

Individual values, interests and attitudes related to clothing.

Behaviour and clothing choices, practices and effect and clothing on the individual.

UNIT III

Clothing and Society.

Clothing and social behavior

Clothing influenced by religion and culture.

Clothes and conformity

Clothes and occupation

UNIT IV

Selection of clothing for various age group

Uniforms in schools and college.

REFERENCES:

- 1. Avis, M. Dry (1961): The Psychology of Jung, Methuen & Co., London.
- 2. Horn, Marilyu J. (1968): The Second Skin, Houghton Miffin Co., USA.
- 3. Flugel, J.C. (1950): The psycho analytical study of the family, The Hograth Press & the Institute of Psycho Analysis, London.
- 4. Richard Wollhein (1985): Frend, Fontana Press, London.
- 5. Vincent Brome (1978): Jung, Granada Publishing, London, Toronto Sydney, New York.

SEMESTER III

VPTC3 B11 TEXTILES AND ENVIRONMENT

Hours per week: 5 Credit: 4

Objectives:

- 1. To understand the environmental effects of the textile industry
- 2. To develop an Ecofriendly attitude in consumerism

UNIT I

Indian textile industry-introduction, economic growth, over view

UNIT II

Environmental impacts- production, processing, transportation, use and care, child labour

Eco factors, ethical issues

UNIT III

Ecofriendly practices, ecofriendly fibers (hemp,jute,ramie,bamboo.pineapple leaf,mulberry, banana, novel fibers – spider silk, bacterial cellulose, corn fibers, fortrell ecospun).organic cotton- production, significance, difference between organic and conventional cotton, market potential, limitations.

Fabric care- Ecofriendly practices

UNIT IV

Use of biotechnology:

- 1. Textile processing
- 2. Ecofriendly fibers- transgenic cotton, coloured cotton, hybrid cotton, biofabrics
- 3. Use of enzymes

UNIT V

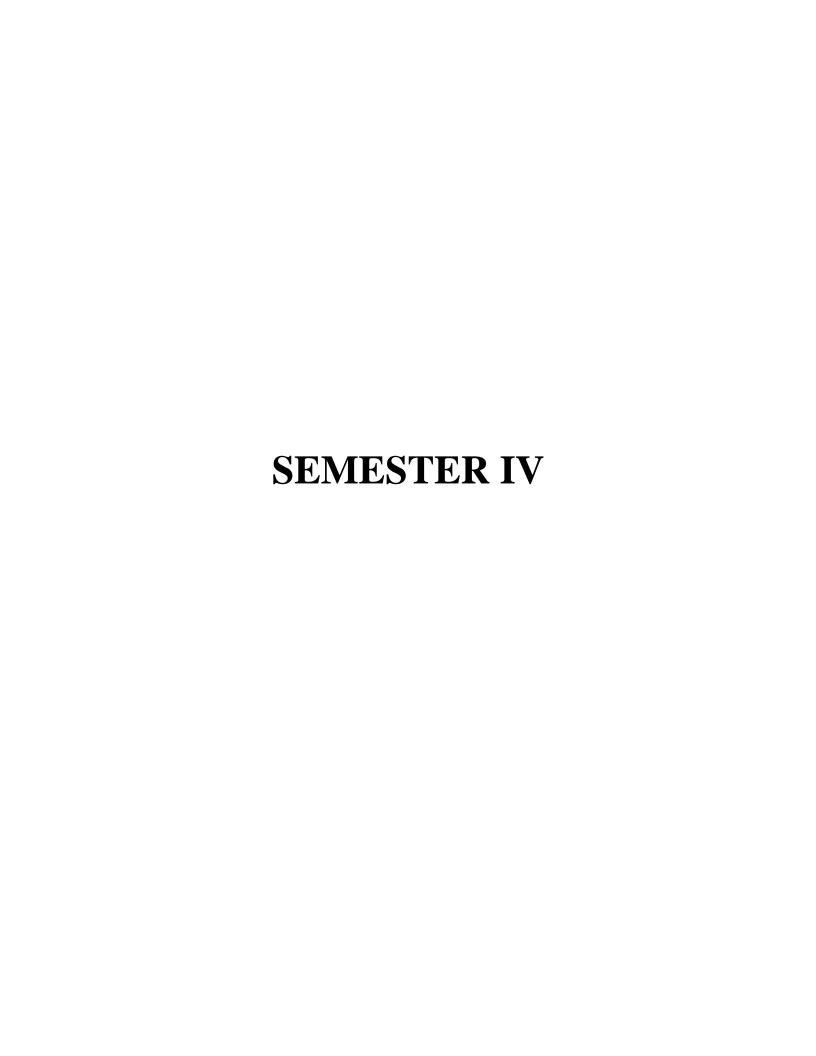
Eco labeling-introduction, types, aims, criteria, ecolabelling and international scenario, types of ecolabels.

UNIT VI

Green shopping-green practices

REFERENCES

- 1. Dr. David C. Innes. "What do your clothes say about you?" (1993).
- 2. Lurie, Alison, The language of clothes, New York: Random house, 1981
- 3. Blackburn,R.S (2009) "Sustainable Textiles:life cycle and environmental impact, woodhead textile series No98, Woodhead publishing LtD.UK.
- 4. Bomburg.N (2010) "Sustainability in performance apparel:Meeting the demands on eco conscious market place, Woodhead publishing LtD.UK.



SEMESTER IV

VPTC4 PL3 QUALITY ASSURANCE AND TEXTILE TESTING (PRACTICALS)

Hours per week-5 Credit 4

Objectives:

- 1. To develop an understanding of methods and techniques used to analyse textile fibers, yarns and fabrics for end use performance
- 2. To acquire knowledge and understanding of various structural properties of textiles and relate them to end use fabric performance and product
- 3. To familiarize students with the different testing equipments, their underlying
- 4. principles and the international accepted standards, test methods and the language of measurement
- 5. To be able to analyze and interpret the results and predict the general textile behavior performance
- 6. To develop understanding of the importance of quality control in textile testing

7.

EXPERIMENTS

- 1. Determination of yarn counts of the given yarn packages by Beasley's balance
- 2. Determination of crimp percentage,
- 3. Determination of twist in a yarn
- 4. Determination of GSM of the given sample using quandrant balance
- 5. Determination of ends and picks per inch of the given fabric
- 6. Determination of breaking load of a woven textile, material by raveled strip method on an electronic tensile strength test.
- 7. Determination of tear strength of fabric by Elmendorf tear tester
- 8. Determination of bursting strength of woven fabric using the diaphragm method
- 9. Determination of stiffness of fabric by cantilever test
- 10. Determination of wrinkle recovery
- 11. Determination of abrassion resistance on martindale abrassion tester
- 12. Assessment of fabric drape
- 13. Determination pilling resistance of fabric by tumble type pilling tester
- 14. Determination of colour fastness of textile material to rubbing
- 15. Determination of colour fastness to washing in launderometer
- 16. Determination of water repellency of fabrics by water spray test

REFERENCES:

- 1. Principles of Textile Testing J.E.Booth, Newness Butterworth, London
- 2. Textile Testing and Analysis Billie J. Collier and Helen E. Epps, Prentice Hall, New

Jersey

- 3. Textile Testing John H. Skinkle, Brooklyn, New York
- 4. Handbook of Textile Testing and Quality Control Groover and Hamby
- 5. An Introduction to Quality Control for Apparel Industry Pradip V. Mehta, Marcel Dekker, New York
- 6. Textile Objective measurement Automation in Garment Manufacture GeorgeStylios Ellis Horwood Ltd, England
- 7. Knitted Clothing Technology Brackenbury Terry, Blackwell Science Ltd
- 8. Textile Testing & Quality Control Standards like BIS, BS, ASTM, ISO, AATCC,

SEMESTER IV

VPTC4 PL4 TEXTILE CHEMISTRY

(PRACTICAL)

Hours per week-5 Credit 4

Objectives:

- 1. To be acquainted with the polymers of which the textile fibers are made.
- 2. To familiarize with the principles of chemical processing i.e. from preparatory process to finishing of textiles
- 3. To understand the chemistry, production and fundamental properties of natural and synthetic dyes.

EXPERIMENTS

- 1. Qualitative analysis Identification of fibers cotton, polyester, viscose, polyamide, polyester, silk, wool, jute. Use of burning, microscopic, chemical tests.
- 2. Analysis of binary blends
- 3. Desizing, scouring and bleaching of grey fabric using chemical and eco-friendly agents
- 4. Dyeing of cotton with direct dye, vat dye, reactive dye
- 5. Dyeing of wool and silk with acid dye
- 6. Dyeing of nylon with acid/metal complex dye,
- 7. Use of natural dyes and mordants (Synthetic & natural) to dye cotton and silk
- 8. Identification of dyes, direct, reactive, azo, vat, sulphur, acid and disperse dyes on fabrics.

REFERENCES:


- 1. Technology of Textile Processing Shenai, V.A. (1984), Vol.- IX, Sevak Publication
- 2. Hand Book of Textile Fibers Cook, J. Gordon, Merrow Publishing Co. Ltd,

England

- 3. Manmade Fibers Moncrief: R.W, John Wiley & Sons New York.
- 4. Dyeing and Chemical technology of Textile Fibers Trotman, E.R. (1975), Charles Griffino Company Ltd, London.
- 5. An Introduction to Textile Finishing Marsh, J.T. (1979), B. I. Publications.
- 6. Chemicals after Treatment of Textiles Mark H., Wooding N.S. & Atlas Smeeds, (1970), John Wiley & Sons Inc., NY.
- 7. Handbook of fiber Science and Technology, Vol. II, Chemical Process of I and Fabrics, Functional Finishes Part A Lewin, M. and Selio, Stephen B. (1983) Marcel Deker, Inc, NY and Basel.
- 8. Introduction to the Chemistry of Dyestuffs-Shenai, V. A (1991):, Sevak Prakashan
- 9. Natural Dyes and their Application to Textiles, Gulrajani M.L. and Gupta, D. (1982), IIT Delhi.
- Natural dyeing process of India-Mohanty, Chandramouli, Naik, (1987), Ahmedabad,
 Calico Museum of Textiles.
- 11. India Horti business on line. http://www.agroindia.org/1HOL
- 12. Technology of Finishing-Shenai, V.A. and Saraf, N.M. (1990), Vol. X.II Edition
- 13. Fundamental Principles of Textile Processing-Shenai.V.A (1984); Vol. IX, I Edition, Sevak Pub
- 14. Evaluation of Textile Chemicals-Shenai, V.A and Mehra, R.H. (1984); Vol.VIII, Sevak Pub
- 15. Technology of Dyeing-Shenai, V.A. (1988); Vol. VI, Sevak Pub
- 16. Technology of Dyeing-Shenai, V.A. (1984) Vol.I, Edition III, Sevak Pub.
- 17. Chemistry of Dyes & Principles of Dyes-Shenai, V.A (1987); Vol.III, Edition III,

Sevak Pub

- 18. Textile Fibers-Shenai, V.A (1990); Vol. I, Edition III, Sevak Pub
- 19. Chemistry of Organic Textile Chemicals-Shenai, V.A and Saraf, N.M., Sevak Pub
- 20. History of Textile Design-Shenai, V.A. (1988), Sevak Pub



SEMESTER IV

VPTC4 E21 HOME TEXTILES

Hours per week: 5 Credit: 4

Objectives:

- 1. To aquaint the students to various home furnishings
- 2. To help them know the criteria for selection of home textiles
- 3. To be aware of the latest trends in home textiles

UNIT I:

Introduction to Home Textiles

- Definition
- Types of Home textiles (Woven and non-wovens)
- Factors influencing selection of Home Textiles
- Recent trends in Home Textiles

UNIT II:

Floor and wall coverings

- Definition of floor covering
- Types of floor covering hard, soft, and resilient floor coverings
- Uses and care of floor covering
- Definition of wall covering
- Uses and care of wall coverings

UNIT III:

Door and window treatments

- Definition and parts of Door and Windows
- Definition Curtains and Draperies
- Materials used for Curtains and Draperies

- Types of curtains Draw, tailored, pleated, cafe curtains, three tire curtains
- Type of draperies swags
- Accessories rods hook, rails, racks, curtain tape pins

UNIT IV:

Soft furnishing. For living and Bedroom

- Definition for Living and Bedroom linens
- Types of living and bedroom linens
- Sofa, sofa covers
- Wall hangings
- Cushion/cushion covers
- Upholsteries
- Bolster and bolster covers
- Bed sheets, covers
- Blankets, blanket covers
- Comfort and comfort covers
- Bed spreads
- Mattress and mattress covers
- Pillow and pillow covers
- Pads
- Uses and care advantages and disadvantages

UNIT V:

Soft furnishing. for Kitchen, Dining and Bathroom

- Definition
- Types of kitchen linens
- Dish cloth, hand towels
- Definition for dinning
- Bathroom linens types
- Factors affecting the selection of table and bathroom linens
- Use and care

REFERENCES:

- 1. Cheryl Mendelson, Home Comforts the Art and Science Keeping house Published by Scriber, New York. 2005.
- 2. Hanlyn octopus, Cushions and Pillows- Professional Skills made easy, Octopus Publishing group New York, 2001.

- 3. Magi Mc McCormick Gordon, the Ultimate Sewing Book 200 sewing ideas for you & your home. Collins & Brown, London, 2002.
- 4. Anne van Wagner Childs Leisure Arts- Inc., Sew- no- more Home Décor ,Arkansas, U.S.A,1993.
- 5. Mary Mulasi, Garments with style, Chiton Book Company, Pennsylvania, 1995.

SEMESTER IV

VPTC4 E22 COMPUTER APPLICATION IN FASHION DESIGNING

Hours per week-5 Credit 4

Objectives:

1. To enable students to handle tools of Adobe Illustrator & Photoshop to create fashion and design Illustration.

Unit I

Adobe Illustrator:

Introduction to Vector Graphic and Bitmap Graphic.

Opening, closing and saving a file.

Tool Box

Grids and Guideline

Ruler Setting

Paths – With all options

Importing and Exporting

Printing a document

Filters

Layers

All Menus

Unit-II

Adobe Photoshop

Introduction: Vector Graphic and Bitmap Graphic.

Opening, closing and saving a file.

Tool Box

Importing and Exporting

Printing a document

Image size and Resolution

Colour Palettes

UNIT III:

Computer aided garment designing

Tools and Techniques

Sketching different types of garments.

Pattern creation of Children's, women's and men's garments.

Pattern grading for Children's, women's and men's garments.

Marker efficiency

Lay Planning

Fashion Studio – Utility and tools.

Children's, women's and men's garments.

UNIT IV

Introduction to Color Modes

Working with different color models and modes, Using

custom colors, Picking colors, Analyzing and editing colors, Looking at gamut issues,

Creating duotones, Setting color balance, Setting hue and saturation, Adjusting

brightness and contrast, Working with histograms, Retouching images, Color ranges and replace color options, Cropping images, Understanding Process and spot colors, Choosing pantone colors, Applying fill and stroke colors Mastering Computer Graphics Skill using Corel Draw,

UNIT V:

Introduction to CorelDraw.

Drawing the details of the following in Corel Draw and Applying various texture and effects:

REFERENCES:

- 1. Adobe Photoshop, 12.0
- 2. Gruman, Galen, Adobe in Design Cs2 Bible.
- 3. Adobe Illustrator, 12.0
- 4. Lazer, Susan.H., Adobe Illustrator For Fashion Design
- 5. Golding, Mordy, Adobe Creative Suite 2

Related Experience:

Project 1:

Drawing the below given Fashion Details by applying various textures and effects.

Fashion Details:

Collars: Turtle, Tuxedo, Cape, Convertible, Shirt, Sailors, Chelsea, Coat, Cowl Neckline.

Sleeves: Raglan, Ruffle, Dolman, Virago, lantern, Leg-O-Mutton, Bell.

Bodice: Basic, Halter Style, Off shoulder, Double Breasted

Skirts: Basic, A-Line, Flared, Fishtail, Petal, Peplum, Puffball, Divided.

Trousers: Basic, Dungarees, Hipster, Capri, Bell Bottom, Jodhpurs, Fisherman Pants,

Cargo.

Pockets: Patch, Inseam, Welt, Bound and Pouch.

Accessories: Bags, Belts, Caps, Bows, Jewellery, Scarves.

Project 2:

Figure Drawing: Male, Female and Kids.

Mood Board and story Board based on Theme.

SEMESTER IV

VPTC4 E23 KNIT WEAR TECHNOLOGY

Hours per week: 5 Credit :4

Objective:

1. To make the students to understand the basics of Knitting Technology.

UNIT I

Weft Knitting Machines and Industry – Knitting Terms and Functional Elements – Selection Criteria in Weft Knitting – Principal Stitches in Weft Knitting – Basic Structures and Notations in Weft Knitting – Basic Machines and Fabrics

UNIT II

Double Knit Structures – Patterning in Weft Knitting – Needle Selection Techniques in Circular Knitting Machines – Weft Knit Fabric Geometry

UNIT III

Knitting Dynamics – Quality Control in Circular Weft Knitting – Circular Knitting Developments – Calculations in Weft Knitting

UNIT IV

Finishing of Knitted Fabrics – Wrap Knitting – Functional Elements of Wrap Knitting –

Patterning in Wrap Knitting – Tricot and Raschel Machines – Principal Stitches of Wrap Knitting

UNIT V

Structures of Wrap Knitting – Yarn Preparation, Yarn Feed and Fabric Take-up – Wrap Knit

UNIT VI

 $Specialty\ Wrap\ Knitts-Warp\ Knitted\ Technical\ Textiles-Flat\ Bed\ Knitting-Hosiery\ Socks\ Knitting$

REFERENCES:

1. N. Anbumani, "Knitting Fundamentals, Machines, Structures and Developments", 1st Edition, New Age International Publishers, 2007.

SEMESTER IV VPTC4 PR PROJECT Hours per week: 10 Credit: 4

- 1. Development of research Programme
- 2. Collection of Review
- 3. Conduct Pilot Study in the field
- 4. Conduct of work in the lab/ Indusrty/ community
- 5. Analysis of Data
- 6. Writing for the thesis and submission

Sl.No	Criteria	Weightage
		(Total 36)
1	Choice of the topic	1
2	Introduction and Objectives	2
3	Review of literature	5
4	Methodology	8
5	Results and Discussion	8
6	Summary and conclusion	4
7	Bibliography	4
8	Abstract	2
9	Over all	2

SEMESTER IV VPTC4 V VIVA VOCE

Credit:4

Based on:

- 1. Dissertation work
- 2. Internship
- 3. Course programme

FIRST SEMESTER M.Sc. DEGREE EXAMINATION

Home Science (Textile and Costume Science)

VPTC1 B01- HISTORIC COSTUMES

MODEL QUESTION PAPER

Time: Three Hours Max Weightage: 36

PART A

Answer **all** ten questions, each in one or two sentence. Each question carries a weightage 1.

- 1. What is cotteshardie?
- 2. What is Dorian Chiton?
- 3. What are the three symbols used in Egyptian costume?
- 4. What all are the ornaments worn by both men and women in Egypt?
- 5. State the ornaments and garments worn in evolution and re evolution.
- 6. Which colors were used by the southern people for Masses?
- 7. What did Louis XIV say about Structural line?
- 8. In which period was the tightening of drapery introduced.
- 9. The most elegant costume consisted of 2 tunics of different colors. Which are those two tunics?
- 10. What emphasis did Van Dyke give on dresses from 1599 1641?

(10x1=10 weightage)

PART B

Answer any **six** questions, each within **one page.** Each question carries weightage

- 1. Explain in short the costume and accessories worn by the men and women of Egypt.
- 2. Describe the garment structure in England.
- 3. Write a description on past to present men and women garment features and accessories.
- 4. Write a short note on evolution of costumes.
- 5. Explain the importance and needs of clothing.
- 6. Describe about Greek costumes.
- 7. Write a short note on garment features and uses of colors in Rome.
- 8. Explain in short about French costume.

(6x3=18 weightage)

Part C

Answer any two questions. Each question carries weightage 4

- 1. Explain in detail about Egyptian costume.
- 2. Describe in detail about 15 century 18 century Italian costume and foot wear.
- 3. Explain in detail about needs and importance of clothing and evolution of costumes.
- 4. Explain the garment features of men and women including head accessory and foot wear of German.

(2x4=8 weightage)

FIRST SEMESTER M.Sc DEGREE EXAMINATION

Home Science (Textile and Costume Science)

VPTC1 B02- FASHION MARKETING

MODEL QUESTION PAPER

Time: Three Hours Max Weightage: 36

PART A

Answer **all** ten questions, each in one or two sentence. Each question carries weightage 1.

- 1. What is Retailing?
- 2. List the functions performed by a retailer.
- 3. What all are the type of retail chanel?
- 4. What is store chanel retailing?
- 5. Define Marketing.
- 6. What is Post Purchase Evaluation?
- 7. What is Retail Pricing?
- 8. Define Pricing Strategies.
- 9. What is Problem Recognition?
- 10. What is the equation to calculate the retail pricing?

(10x1=10 weightage)

PART B

Answer any six questions, each within one page.

Each question carries weightage 3

- 1. Briefly describe about the functions performed by retailer.
- 2. Brief the type of retail chanel
- 3. Explain the buying process.
- 4. Explain the retail location.
- 5. What is Demand based pricing?
- 6. Describe about good costumers to best customers.
- 7. Explain in short about New Product Pricing.
- 8. What is competitor pricing?

(6x3=18 weightage)

Part C

Answer any two questions. Each question carries a weightage of 4

- 1. Explain the types of pricing Strategies.
- 2. Explain in detail about pricing techniques used for increasing the sale.

3. Define Markdowns. Explain the reason for mark	kdowns.
--	---------

4. Explain the consideration in setting retail prices

(2x4=8 weightage)

FIRST SEMESTER M.Sc. DEGREE EXAMINATION

Home Science (Textile and Costume Science)

VPTC1 BO3-COSTUME DESIGNING AND ILLUSTRATION

MODEL QUESTION PAPER

Time: Three Hours Max Weightage: 36

PART A

Answer **all** ten questions, each in one or two sentence. Each question carries a weightage 1.

- 1. Define the term Style
- 2. What are the factors affecting fashion?
- 3. List the adoption theories of fashion
- 4. List four Indian and International Designer.
- 5. Define the term Change
- 6. What is introduction to a style?
- 7. Give a note on Pear Body type
- 8. Define the term Acceptance.
- 9. Name the features of fashion.
- 10. What is heads theory?

(10x1=10 weightage)

Part B

Answer any six questions, each within one page.

Each question carries weightage 3

- 1. Explain the different stages of fashion cycle.
- 2. Briefly explain any two factors affecting fashion.
- 3. Briefly write about any Indian Fashion Designer.
- 4. Write briefly about any two women ensembles.
- 5. Explain in detail about the dressing tips for the following:
 - a. Hourglass type body shape
 - b. Inverted triangle type body shape
- 6. Explain any two Economic factors that affect fashion.
- 7. Explain the features of fashion.
- 8. Write short note on:
 - a. Trickle up b. style c. acceptance d. change (6x3 =18 weightage)

Part C

Answer any two questions. Each question carries weightage 4

- 1. Write an essay on the factors affecting fashion.
- 2. Explain the adoption theories of fashion.
- 3. Describe the following
 - a. fashion guide lines for short and heavy men b. fashion guide line for tall and thin men
- 4. Explain the following:
 - a. Christian Dior
- b. Coco Chanel

(2x4=8 weightage)

FIRST SEMESTER M.Sc. DEGREE EXAMINATION

VPTC1 B04- INTRODUCTION TO FASHION DESIGN CONCEPT

MODEL QUESTION PAPER

Time: Three Hours Max Weightage: 36

PART A

Answer **all** ten questions, each in one or two sentence. Each question carries weightage 1.

Describe about the following:

- 1. Texture
- 2. Fashion
- 3. Hue
- 4. Apparel
- 5. Bandanna Print
- 6. Value
- 7. Moderate silhouette and extreme silhouette
- 8. Classics and fad
- 9. Calico
- 10. Proportion

(10x1=10 weightage)

PART B

Answer any six questions, each within one page. Each question carries weightage

3

- 11. What are the four seasons of fashion?
- 12. Describe about the role of Fashion Designer in the Fashion Industry.
- 13. Explain elements used in creating a design.
- 14. What is long term fashion for casting?
- 15. Write a short note on any one Indian Fashion Designer
- 16. What is costing?
- 17. Write a description about International fashion Centers.
- 18. Write short note about any one International designer.

(6x3=18 weightage)

PART C

- 19. Describe fashion cycle with a neat diagram.
- 20. What are the Principles of design?
- 21. What is Fashion Forcasting?
- 22. Explain in detail about sampling process in fashion industry.

FIRST SEMESTER M.Sc DEGREE EXAMINATION

VPTC1 B05-RESEARCH METHODS AND STATISTITCS

MODEL QUESTION PAPER

Time: Three Hours Maximum: 36 Weightage

PART A

Answer **all** ten questions, each in one or two sentence. Each question carries weightage 1.

Describe about the following:

- 1. Research
- 2. Criteria for a good average.
- 3. Secondary data
- 4. Objectives of research.
- 5. Pilot study.
- 6. Types of evaluation.
- 7. Bibliography.
- 8. Case study
- 9. Normal distribution.
- 10. Bar diagrams.

(10x1=10 weightage)

Part B

Answer any **six** questions, each within **one page.** Each question carries weightage 3

11. Find the mean and standard deviation for the following data.

Marks 0-20, 20-40, 40-60, 60-80, 80-100

No of students: 5, 17, 30, 12, 6

- 12. What are the components of a research report?
- 13. Explain types of variables.
- 14. What are the characteristics of a good questionnaire?
- 15. Characteristics of good research problem.
- 16. How can you select a systematic sample?
- 17. Explain scatter diagram method.
- 18. What is Ex post facto research?

(6x3 = 18 weightage)

Part C

Answer any two questions. Each question carries weightage 4

- 19 Define research. Explain the types of research.
- 20 Explain sampling and merits and limitation of sampling.
- 21 Calculate co-efficient of correlation between purchase and sles from the figures given below Purchase (in 000 Rs) 2345678
 Sale (in 000 Rs) 45612954
- 22 Explain the principles and basic components of research report writing.

(2x4=8 weightage)

SECOND SEMESTER M.Sc DEGREE EXAMINATION

Home Science (Textile and Costume Science)

VPTC2 B06 QUALITY ASSURANCE AND TEXTILE TESTING

MODEL QUESTION PAPER

Time: Three Hours Max Weightage: 36

PART A

Answer **all** ten questions, each in one or two sentence. Each question carries 1 weightage .

- 1. Define linear density.
- 2. What is meant by yarn crimp?
- 3. What is CSP?
- 4. Explain breaking strength and tensile strength.
- 5. List the types of abrassion.
- 6. Differentiate between waterproof and showerproof.
- 7. What are the causes of pilling?
- 8. Explain snagging.
- 9. What is specific stress?
- 10. Explain the ecomark label of India?

(10x1=10 weightage)

Part B

Answer any six questions, each within one page.

Each question carries 3 weightage

- 1. Discuss the objectives and the importance of maintaining standards in textile testing.
- 2. Explain any three internal bodies maintaining quality standards of textile products.
- 3. How is fibre strength measured?
- 4. Write a note on fabric wicking.
- 5. Explain the methods of measuring fabric drape.
- 6. Discuss the tongue tear test.
- 7. Describe the fabric characteristics affecting tensile strength.
- 8. Discuss the remedies for reducing pilling of fabrics.

(6x3 = 18 weightage)

Part C

- 9. Enumerate the methods of determining breaking strength of fabrics .
- 10. Explain the working of Shirley air permeability tester.
- 11. Describe the methods of determining fabric stiffness.
- 12. Explain the methods of measuring crease recovery.

SECOND SEMESTER M.S.c DEGREE EXAMINATION

Home Science (Textile and Costume Science)

VPTC2P01 FASHION DRAPING

MODEL QUESTION PAPER

Time: Three Hours	Max Weightage: 36
-------------------	-------------------

1. Drape the dress form according to the pattern given.

SECOND SEMESTER M.Sc. DEGREE EXAMINATION

VPTC2 B07- VISUAL RETAILING AND ENTREPRENEUSHIP MANAGEMENT

MODEL QUESTION PAPER

Time: Three Hours

Max Weightage: 36

PART A

Answer **all** ten questions, each in one or two sentence. Each question carries weightage 1.

- 1. Define Visual Merchandising.
- 2. What is a line?
- 3. What type of response do curved lines tend to evoke?
- 4. Define proportion.
- 5. Name the items used in store exterior.
- 6. How is Awnings important for the exterior of the store?
- 7. Define Angled front.
- 8. What is masking?
- 9. Define elevated windows.
- 10. What is a focal point?

(10x1=10 weightage)

Part B

Answer any six questions, each within one page.

Each question carries weightage 3

- 1. Describe in short the type of manneqins.
- 2. Describe the uses of each of the following floor fixtures:
- a. round rack
- b. T-stand
- c. c quad rack
- d. d. gondola
- 3. List and explain the criteria a visual merchandiser should use for selecting fixtures.
- 4. Describe in short about the store exterior.
- 5. Explain the difference between Awnings and Marquees.
- 6. What is a Marquee? How can it be used in visual merchandising?
- 7. Name the types of display settings and explain each.
- 8. Describe the suggestions for using light effectively.

(6x3=18 weightage)

Part C

Answer any two questions. Each question carries weightage 4

- 1. Explain in detail about the store interior.
- 2. What type of light sources would you select for a shop? Why?
- 3. Explain the store front design.
- 4. Explain in detail the agencies for development of entrepreneurship.

(2x4=8 weightage)

SECOND SEMESTER M.Sc DEGREE EXAMINATION

Home Science (Textile and Costume Science)

VPTC2 P02 ADVANCED PATTERN ADAPTATION AND CONSTRUCTION TECHNIQUES

MODEL QUESTION PAPER

Time: Three Hours Max Weightage: 36

- 1. Draft and adapt the given pattern
- 2. Construct and finish the garment

THIRD SEMESTER M.Sc. DEGREE EXAMINATION

Home Science (Textile and Costume Science)

VPTC3 B08 FABRIC CONSRUCTION AND ANALYSIS

MODEL QUESTION PAPER

Time: Three Hours Max Weightage: 36

PART A

Answer **all** ten questions, each in one or two sentence. Each question carries 1 weightage

- 11. List the types of handlooms.
- 12. What is a lifting plan?
- 13. What is the principle of the rapier loom.
- 14. Explain the basic operations of a loom.
- 15. List the derivatives of a plain weave.
- 16. Differentiate between satin and sateen weaves.
- 17. Draw the design, lifting plan of broken twill.
- 18. Explain damask fabrics.
- 19. Name warp pile fabrics.
- 20. How is double cloth formed?

(10x1=10 weightage)

Part B

Answer any **six** questions, each within **one page.** Each question carries 3 weightage

- 6. Explain the ornamentation of plain weave.
- 7. Explain the mechanism of weaving jacquard and dobby.
- 8. Briefly explain extra figuring weaves.
- 9. Write a note on pile weaves.
- 10. Explain welts and pique fabrics.
- 11. Discuss the derivatives of plain weave.
- 12. Describe any three complex weaves.
- 13. Differentiate between lappet and swivel weaves.

(6x3 = 18 weightage)

Part C

Answer any two questions. Each question carries 4 weightage

5. Enumerate the working of the various shuttleless looms.

- 6. Explain twill weave and its derivatives .
- 7. Describe satin and sateen weaves with designs.
- 8. Explain the various towelling weaves.

THIRD SEMESTER M.S.c DEGREE EXAMINATION

VPTC3 B09- TECHNICAL TEXTILES

MODEL QUESTION PAPER

Time: Three Hours

Max Weightage: 36

PART A

Answer **all** ten questions, each in one or two sentence. Each question carries weightage 1

- 1. What is technical textiles?
- 2. What is Globalization?
- 3. Describe melt blown.
- 4. Write a short note on Web lay flash spinning
- 5. What are the specialties of technical Textiles?
- 6. Write a short note on technical fibers
- 7. What is conventional and new developed fibre?
- 8. What are the basic methods of bonding?
- 9. What is batt production?
- 10. What is medical textiles?

(10x1=10 weightage)

Part B

Answer any six questions, each within one page.

Each question carries weightage 3

- 11. Describe about technical fibres and yarns
- 12. What are the process of hydroentanglement
- 13. Describe about Geo textiles
- 14. Describe about and process of technical textile
- 15. What is heat setting and chemical process.
- 16. Explain transport textile
- 17. Write short note about transport textiles
- 18. Describe about oven and nonwoven fabric structure

(6x3=18 weightage)

Part C

- 19. What are the applications of technical textiles
- 20. Describe automotive textiles
- 21. Explain finishing of technical textiles
- 22. Describe technical textile industry under the following headinds
 - a) Definition b) Scope c) Application d)Future

THIRD SEMESTER M.Sc. DGREE EXAMINATION

VPTC3 B10- TEXTILE CHEMISTRY

MODEL QUESTION PAPER

Time: Three Hours Max Weightage: 36

PART A

Answer **all** ten questions, each in one or two sentence. Each question carries weightage 1.

- 1. What is Polymers?
- 2. Properties of wetting agent.
- 3. What is Desizing?
- 4. What is Due processing?
- 5. What is color mixing system?
- 6. What is Hue?
- 7. What is the importance of Textile Chemistry?
- 8. What is due shade cards?
- 9. Define mercerization.
- 10. What is dye pigment?

(10x1=10 weightage)

Part B

Answer any six questions, each within one page.

Each question carries weightage 3

- 1. What is the definition of polymer?
- 2. What are the needs and importance of Textile Chemistry?
- 3. Explain the principles of printing.
- 4. Explain the structure and use in classification of dyes.
- 5. What is chemical composition and properties of wetting agent?
- 6. Describe Eco- friendly chemicals.
- 7. Explain fixation of print and various methods used.
- 8. Write a description about color mixing systems.

(6x3=18 weightage)

Part C

- 1. Explain preparatory process.
- 2. What are the principles of dyeing and mechanism of dyes?
- 3. Describe the importance of Eco-friendly textiles.
- 4. What is the preparatory process in applying the fabric.

THIRD SEMESTER M.Sc. DEGREE EXAMINATION

VPTC3 E01- FASHION CHOREOGRAPHY

MODEL QUESTION PAPER

Time: Three Hours Max Weightage: 36

PART A

Answer **all** ten questions, each in one or two sentence. Each question carries weightage 1.

- 1. What is finale
- 2. What is fashion show
- 3. What is model.
- 4. Give a note on origin of fashion show
- 5. Describe advertizing
- 6. What are the types of fashion show
- 7. What is mapping
- 8. What is pace
- 9. What is fashion choreography
- 10. What is model group

(10x1=10 weightage)

Part B

Answer any six questions, each within one page.

Each question carries weightage 3

- 11. Describe the importance of fashion show
- 12. What are the difference steps in planning a fashion show
- 13. What is opening the show
- 14. Describe the importance of fashion choreography
- 15. Write a description about international fashion centre.
- 16. Write short note on advertizing
- 17. Describe about dancing
- 18. What are the difference between pivots and pouses

(6x3=18 weightage)

Part C

- 19. Describe about the history of fashion show
- 20. What are the difference steps in planning a fashion show?
- 21. Describe about technical framework of fashion show
- 22. What are promotional activities using fashion show?

THIRD SEMESTER M.Sc DEGREE EXAMINATION

VPTC3 E01- FASHION COMMUNICATION

MODEL QUESTION PAPER

Time: Three Hours Max Weightage: 36

PART A

Answer **all** ten questions, each in one or two sentence. Each question carries weightage 1

- 1. What is fashion?
- 2. What are the different media used in fashion communication?
- 3. What is Media ethics?
- 4. What are the difference between fashion photographs and fashion shows?
- 5. What is scripting shows?
- 6. What are the features of reporting?
- 7. What are the qualities of audio visuals?
- 8. What is case study?
- 9. Define fashion communication.
- 10. What is display?

(10x1=10 weightage)

Part B

Answer any **six** questions, each within **one page.** Each question carries weightage 3

- 11. Describe Visual Merchandising.
- 12. Describe the role of visual merchandiser in fashion industry.
- 13. Write a short note on editing and printing techniques.
- 14. Explain fashion communication.
- 15. Describe on fashion shows and multi media.
- 16. Explain on interviews conducted.
- 17. Describe on fashion photographs.
- 18. What are the needs for promotion of fashion?

(6x3 = 18 weightage)

Part C

- 19. Explain in detail on fashion choreography and fashion events.
- 20. Explain about visualization of décor and ambience.
- 21. Explain in detail on short films and audio visuals
- 22. Describe on theories of fashion adaption and need for promotion.

THIRD SEMESTER M.Sc DEGREE EXAMINATION

VPTC3 E01- SOCIOLOGY OF CLOTHING

MODEL QUESTION PAPER

Time: Three Hours Max Weightage: 36

PART A

Answer all ten questions, each in one or two sentence. Each question carries weightage 1.

- 1. What is Modesty?
- 2. What is color mixing?
- 3. Define individual values.
- 4. How can you make the first impression the best impression?
- 5. What are the basic functions of clothing?
- 6. What is adornment?
- 7. Define apparel.
- 8. What is fashion?
- 9. Define immodesty.
- 10. What is cloths and conformity?

(10x1=10 weightage)

Part B

Answer any **six** questions, each within **one page.**Each question carries weightage 3

- 11. Explain the theories of fashion.
- 12. Explain the relation of individual values, intrest and attitudes of clothing.
- 13. Explain the role of society in clothing.
- 14. Write a note on clothes and occupation.
- 15. Explain clothing and social behavior.
- 16. How can you motivate a person in choosing a cloth.
- 17. What is cloths and conformity?
- 18. Explain color and impact of color in clothes.

(6x3=18 weightage)

Part C

- 19. Explain the theories of clothing.
- 20. Explain the relation between clothing and wearer.
- 21. Impact of color on cloths.
- 22. Clothing in religion and culture. Explain

THIRD SEMESTER M.Sc DEGREE EXAMINATION

VPTC3 B11- TEXTILES AND ENVIRONMENT

MODEL QUESTION PAPER

Time: Three Hours Max Weightage: 36

PART A

Answer **all** ten questions, each in one or two sentence. Each question carries weightage 1.

- 1. What is eco-labeling?
- 2. What is corn fiber?
- 3. Define green shopping.
- 4. List any 2 eco-friendly fibers.
- 5. What are the basic types of eco-label?
- 6. What is spider silk?
- 7. What is cellulosic fibers?
- 8. Explain the eco, mark scheme?
- 9. Name two brands which have eco-friendly labels.
- 10. Name four novel fibers.

(10x1=10 weightage)

Part B

Answer any **six** questions, each within **one page.**Each question carries weightage 3

- 11. Explain eco-friendly practices for fabric care.
- 12. Explain any two eco- friendly fibers.
- 13. Write a note on green shopping.
- 14. Explain the role of uses of enzymes in bio technology.
- 15. Explain the organic and conventional cotton.
- 16. Explain types of eco-labeling.
- 17. Write a note on banana fibers.
- 18. Write a note on hybrid cotton.

(6x3 = 18 weightage)

Part C

- 19. Explain the need of eco-friendly fabrics in Indian Textile Industry.
- 20. Explain any four eco-friendly fibers in detail.
- 21. Explain environmental impacts of eco-friendly fibers.
- 22. Use of bio technology in textile industry.

FOURTH SEMESTER M.Sc. DEGREE EXAMINATION

Home Science (Textile and Costume Science)

VPTC4 P03 QUALITY ASSURANCE AND TEXTILE TESTING

MODEL QUESTION PAPER

Time: Three Hours Max Weightage: 36

- 1. Define the following- bursting strength, breaking load and flexural rigidity.
- 2. Carry out the given experiment and write down the aim, apparatus, principle and observations along with the calculations if any.

FOURTH SEMESTER M.Sc DEGREE EXAMINATION

Home Science (Textile and Costume Science)

VPTC4 P04 TEXTILE CHEMISTRY

MODEL QUESTION PAPER

Time: Three Hours Max Weightage: 36

- 1. Identify the fibres in warp and weft in the given blend sample
- 2. Identify the dye in the sample given
- 3. Dye the given sample of cotton fabric with direct dye.

FOURTH SEMISTER M.S.c DGREE EXAMINATION

VPTC4 E02-HOME TEXTILES

MODEL QUESTION PAPER

Time: Three Hours Max Weightage: 36

PART A

Answer all ten questions, each in one or two sentence. Each question carries weightage 1.

- 1. Define the term Home Textiles.
- 2. What are the factors influencing selection of Home Textiles?
- 3. Name the materials used for curtains and draperies.
- 4. Define rails.
- 5. List the types of Kitchen Lines.
- 6. Define dining.
- 7. What is wal hanging?
- 8. What all the types of Home textiles?
- 9. Name the recent trends in Home Textiles.
- 10. Define dish cloth and hand towel.

(10x1=10 weightage)

Part B

Answer any six questions, each within one page.

Each question carries weightage 3

- 11. Describe Home Textiles.
- 12. What is floor covering and explain in short about the types.
- 13. Brief out the uses and care of wall hangings.
- 14. Describe the parts of door and windows.
- 15. Describe the factors affecting the selection of table and bathroom lines.
- 16. Explain the types of bathroom lines.
- 17. Describe on the materials used for curtains and draperies.
- 18. Briefly explain on the accessories used for door and windows

(6x3 = 18 weightage)

Part C

Answer any two questions. Each question carries weightage 4

19. Define Home Textiles and explain the factors influencing selection of Home Textiles.

- 20. Explain in detail on the uses and care advantages and disadvantages.
- 21. Explain the factors affecting the selection of table and bathroom lines.
- 22. Explain soft furnishing for kitchen.

FOURTH SEMESTER M.Sc. DEGREE EXAMINATION

VPTC4 E02- COMPUTER APPLICATION IN FASHION DESIGNING

MODEL QUESTION PAPER

Time: Three Hours

Max Weightage: 36

PART A

Answer **all** ten questions, each in one or two sentence. Each question carries weightage 1.

Describe the following:

- 1. Tool box
- 2. Lay planning
- 3. Fashion studio
- 4. Paths
- 5. Grids and Grid line
- 6. Corel draw
- 7. Color paletts
- 8. Filters
- 9. Layers
- 10. Windows

(10x1=10 weightage)

Part B

Answer any **six** questions, each within **one page.** Each question carries weightage 3

- 11. Write a short note on Fashion studio
- 12. Describe on marker efficiency on garment designing.
- 13. Describe pattern grading for children.
- 14. What is vector graphic and bitmap graphic?
- 15. Illustrate a garment and give a description on that.
- 16. Explain Importing and exporting.
- 17. Write a short note on printing documents.
- 18. Describe lay planning.

(6x3 = 18 weightage)

Part C

- 19. Introduction to color modes. Explain.
- 20. Explain tools and techniques of computer aided garment designing.
- 21. Illustrate a formal wear and give a description on that.
- 22. Explain drawing details followed in corel draw.

FOURTH SEMESTER M.Sc DEGREE EXAMINATION

VPTC4 E02- KNIT WEAR TECHNOLOGY

MODEL QUESTION PAPER

Time: Three Hours Max Weightage: 36

PART A

Answer **all** ten questions, each in one or two sentence. Each question carries weightage 1

- 1. Define Knitting.
- 2. List the principal stitches in weft knitting
- 3. Name the basic machines used in knitting.
- 4. What all are the finishing of knitted fabrics.
- 5. What is the structure of warp knitting?
- 6. Define flat bed knitting.
- 7. Define warp and weft knitting
- 8. What is Hosiery Socks Knitting?
- 9. How to select the needle in circular knitting machines?
- 10. What is double knit?

(10x1=10 weightage)

Part B

Answer any **six** questions, each within **one page.**Each question carries weightage 3

- 11. Briefly explain on knitting
- 12. Briefly explain on circular knitting machine.
- 13. Describe warp and weft knitting
- 14. Briefly explain on the finishes of knitted fabric.
- 15. Tricot and Rachel machines. Briefly explain.
- 16. Briefly explain the principals of stitches of warp knitting.
- 17. Briefly explain on flat bed kitting and Hosiery Socks knitting.
- 18. Describe the patterning in Warp Knitting.

(6x3 = 18 weightage)

Part C

- 19. Explain weft knitting under the following:
 - a) selection criteria in weft knitting b) Principal stitches in weft knitting
 - c) basic structures.
 - 20. Explain Weft Knitting Fabric Geometry
 - 21. Explain the finishing of knitted fabric.
 - 22. Explain the structure of warp knitting